

EWS377-FIT



Fit6 4x4

EnGenius Fit 802.11ax 4×4 Dual Band Managed Indoor Wireless Access Point

Overview

EnGenius Fit6 4x4 Managed Indoor Wireless Access Point offers advanced 802.11ax technology, granting users incredibly speedy and efficient performance with a maximum theoretical speed of 1,148 Mbps on the 2.4GHz frequency and an incredible 2400 Mbps on 5GHz frequency! Furthermore it's safeguarded by top-tier WPA3/WPA2PSK AES encryption protocols for unparalleled security.



Features & Benefits

- Dual concurrent 802.11ax architecture & backward-compatible with 11ac/a/b/ g/n client devices
- WPA3 & WPA2-AES authentication support
- 5 dBi integrated 4x4 antenna
- Supports up to 2,400 Mbps in the 5GHz frequency band & 1,148 Mbps in the 2.4GHz frequency band

- 1x 2.5GE PoE+ port for flexible power options
- Local and remote management over Fitcon controller without fees
- Choice of AP and WDS modes to meet your management & deployment requirements

Technical Specifications

Technical Specifications	802.11a/g: 6, 9, 12, 18, 36, 48, 54
Standards	802.11n: 6.5 to 600 (MCS0 to MCS31)
02.11a/b/g/n/ac/ax	802.11ac: 6.5 to 1,733 (MCS0 to MCS9, NSS = 1 to 4)
ntenna - 2.4GHz	Supported Radio Technology
dBi	802.11ax: Orthogonal Frequency Division Multiple Access(OFDMA)
ntenna - 5GHz	802.11a/g/n/ac: Orthogonal Frequency Division Multiple (OFDM)
dBi	802.11b: Direct-sequence spread-spectrum (DSSS)
hysical Interfaces	Channelization
x 10/100/1000/2500 BASE-T	802.11ax supports high efficiency throughput (HE) —HE 20/40/80 MHz
DC12V	802.11ac supports very high throughput (VHT) —VHT 20/40/80 MHz
eset/Reboot button	802.11n supports high throughput (HT) —HT 20/40 MHz
ED indicators	802.11n supports high throughput under the 2.4GHz radio –HT40 MHz (256-QAM)
x LAN	802.11n/ac/ax packet aggregation: A-MPDU, A-SPDU
x 2.4 GHz	Supported Modulation
5 GHz	802.11ax: BPSK, QPSK, 16-QAM, 64-QAM, 256-QAM, 1024-QAM
wer Source	802.11ac: BPSK, QPSK, 16-QAM, 64-QAM, 256-QAM
E 802.3at	802.11a/g/n: BPSK, QPSK, 16-QAM, 64-QAM
12V	802.11b: BPSK, QPSK, CCK
aximum Power Consumption	Max Concurrent User
9.5W	128 per radio

Wireless & Radio Specifications	
---------------------------------	--

Operating Frequency

Dual-Radio Concurrent 2.4 GHz & 5 GHz

Operation Modes

Managed mode: AP, AP Mesh, Mesh

Frequency Radio

2.4 GHz: 2400 MHz ~ 2482 MHz

5 GHz: 5150 MHz \sim 5250 MHz, 5250 MHz \sim 5350 MHz, 5470 MHz \sim 5725 MHz, 5725 MHz \sim 5850 MHz

Transmit Power

Up to 23 dBm on 2.4 GHz

Up to 23 dBm on 5 GHz

(Maximum power is limited by regulatory domain)

Radio Chains

4 × 4:4

SU-MIMO

Four (4) spatial stream Single User (SU) MIMO for up to 1148 Mbps wireless data rate with HE40 bandwidth to a 4x4 wireless client device under the 2.4GHz radio.

Four (4) spatial stream Single User (SU) MIMO for up to 2400 Mbps wireless data rate with HE80 to a 4x4 wireless device under the 5GHz radio.

MU-MIMO

Four (4) spatial streams Multiple (MU)-MIMO up to 2,400 Mbps wireless data rate for transmitting to four (4) streams MU-MIMO 11ax capable wireless client devices under 5GHz simultaneously.

Four (4) spatial streams Multiple (MU)-MIMO up to 1,148 Mbps wireless data rate for transmitting to four (4) streams MU-MIMO 11ax capable wireless client devices under 2.4GHz simultaneously.

Supported Data Rates

802		
		a.

2.4 GHz: 9 to 1,148 (MCS0 to MCS11, NSS = 1 to 4)

5 GHz: 18 to 2,400 (MCS0 to MSC11, NSS = 1 to 4)

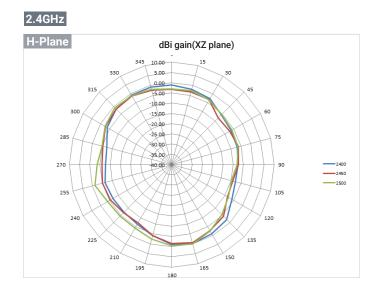
802.11b: 1, 2, 5.5, 11

Environmental & Physical Operating Temperature 32°F~104°F (0 °C~40 °C) Storage Temperature -40 °F~176 °F (-40 °C~80 °C) Storage Humidity Storage: 90% or less

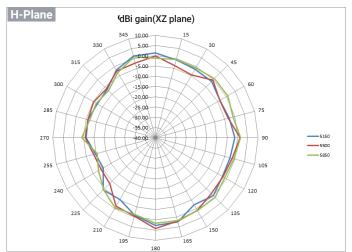
Dimensions & Weight
/eight
97 g
imensions
05 x 205 x 33 mm
ackage Contents
– EWS377-FIT Indoor Access Point
– Ceiling Mount Base (9/16" Trail)
– Ceiling Mount Base (15/16" Trail)
– Ceiling and Wall Mount Screw Kit
– Quick Installation Guide

Compliance	
Safety Compliance	
СВ	
WEEE	
Yes	
RoHS	
Yes	
Regulatory Compliance	
FCC	
CE	
IC	
UKCA	

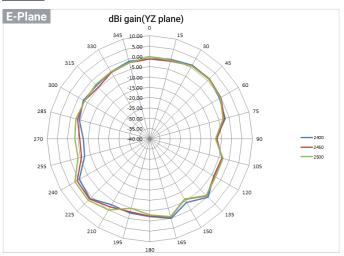
Antennas Patterns



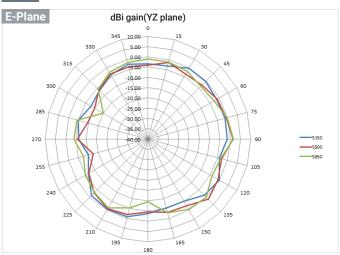
5GHz



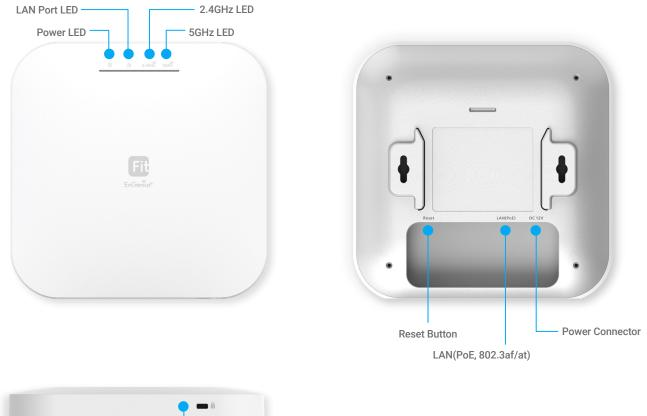
2.4GHz



5GHz



Hardware Overviews





EnGenius Technologies | Costa Mesa, California, USA

Emaill: support@engeniustech.com Website: www.engeniustech.com Local contact: (+1) 714 432 8668

EnGenius Networks Singapore Pte Ltd. | Singapore Emaill: techsupport@engeniustech.com.sg Website: www.engeniustech.com.sg Local contact: (+65) 6227 1088

EnGenius Technologies Canada | Ontario, Canada

Email: support@engeniustech.com Website: www.engeniustech.com Local contact: (+1) 905 940 8181

EnGenius Networks Dubai | Dubai, UAE

Emaill: support@engenius-me.com Website: www.engenius-me.com Local contact: (+971) 4 339 1227 EnGenius Networks Europe B.V. | Eindhoven, Netherlands

Email: support@engeniusnetworks.eu Website: www.engeniusnetworks.eu Local contact: (+31) 40 8200 887

恩碩科技股份有限公司 | Taiwan, R.O.C.

Email: sales@engeniustech.com.tw Website: www.engeniustech.com.tw Local contact: (+886) 933 250 628

Features and specifications subject to change without notice. Trademarks and registered trademarks are the property of their respective owners. These limits are designed to provide reasonable protection against harmful interference in a residential installation. This equipment generates, uses, and can radiate radio frequency energy and, if not installed and used in accordance with the instructions, may cause harmful interference to radio communications. Operation of this equipment in a residential area is likely to cause harmful interference in which case the user will be required to correct the interference at his/her own expense. Prior to installing any surveillance equipment, it is your responsibility to ensure the installation is in compliance with local, state and federal video and audio surveillance and privacy laws. Version 1.0 11222023

